

Features

- High voltage rating
- High current rating
- Bidirectional
- Surge protection
- Fast response time
- RoHS compliant*
- Agency listing: 🕬 us

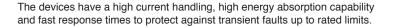
Applications

- Power supplies
- Power systems
- Line voltage
- Telecom systems
- White goods / appliances

MOV-07DxxxK Series - Metal Oxide Varistor

General Information

The MOV-07DxxxK Series of 7 mm radial leaded varistor devices protects against overvoltage transients such as lightning, power contact and power induction. The metal oxide varistors offer a choice of varistor voltages from 18 V to 820 V and V_{rms} voltages from 11 V to 510 V.





Industry Standard Compliance

Standard	UL 1449	
File Number	E313168	

Absolute Maximum Ratings (@ $T_A = 25$ °C Unless Otherwise Noted)

Parameter	Symbol	Min.	Тур.	Max.	Unit
Operating Temperature	TOPR	-40	25	+105	°C
Storage Temperature	TSTG	-40	25	+125	°C
Rated Wattage	Pw			0.25	Watt
Varistor Voltage Temperature Coefficient	V _{TC}	0	0.1	0.05	% / °C
Response Time	Tr		10	25	ns
Varistor Voltage Tolerance	V _{tol}	-10	0	10	%

Electrical Characteristics (@ T_A = 25 °C Unless Otherwise Noted)

		ntinuous	Voltage @ 1 mA DC (V)		Voltage @ Class Current		Max. Peak Current	Max. Energy	Typ. Cap.	
Bourns Part No.	voita	ge (V)		_	. ,	(8/2	(8/20 μs)		(J)	(pF)
Bourns Part No.	r.m.s.	d.c.	Min.	Nom.	Max.	Class Current (A)	Max. Clamping Voltage (V)	One Time	8/20 μ s	1 kHz
MOV-07D180K	11	14	16	18	20	2.5	36	250	0.9	3840
MOV-07D220K	14	18	20	22	24	2.5	43	250	1.1	3360
MOV-07D270K	17	22	24	27	30	2.5	53	250	1.4	3120
MOV-07D330K	20	26	30	33	36	2.5	65	250	1.7	2640
MOV-07D390K	25	31	35	39	43	2.5	77	250	2.1	2400
MOV-07D470K	30	38	42	47	52	2.5	93	250	2.5	1680
MOV-07D560K	35	45	50	56	62	2.5	110	250	3.1	1440
MOV-07D680K	40	56	61	68	75	2.5	135	250	3.6	1200
MOV-07D820K	50	65	74	82	90	10	135	1200	5.5	720
MOV-07D101K	60	85	90	100	110	10	165	1200	6.5	600
MOV-07D121K	75	100	108	120	132	10	200	1200	7.8	504
MOV-07D151K	95	125	135	150	165	10	250	1200	9.7	396
MOV-07D181K	115	150	162	180	198	10	300	1200	11.7	336
MOV-07D201K	130	170	185	200	225	10	340	1200	13	300
MOV-07D221K	140	180	198	220	242	10	360	1200	14	276
MOV-07D241K	150	200	216	240	264	10	395	1200	15	252
MOV-07D271K	175	225	243	270	297	10	455	1200	18	222
MOV-07D301K	190	250	270	300	330	10	500	1200	20	198
MOV-07D331K	210	275	297	330	363	10	550	1200	23	180
MOV-07D361K	230	300	324	360	396	10	595	1200	25	168
MOV-07D391K	250	320	351	390	429	10	650	1200	25	156
MOV-07D431K	275	350	387	430	473	10	710	1200	28	138
MOV-07D471K	300	385	423	470	517	10	775	1200	30	126
MOV-07D511K	320	415	459	510	561	10	845	1200	30	120
MOV-07D561K	350	460	504	560	616	10	925	1200	30	108
MOV-07D621K	385	505	558	620	682	10	1025	1200	33	96
MOV-07D681K	420	560	612	680	748	10	1120	1200	33	90
MOV-07D751K	460	620	675	750	825	10	1240	1200	38	84
MOV-07D781K	480	640	702	780	858	10	1290	1200	38	84
MOV-07D821K	510	675	738	820	902	10	1355	1200	40	72



^{*}RoHS Directive 2002/95/EC Jan. 27, 2003 including annex and RoHS Recast 2011/65/EU June 8, 2011. Specifications are subject to change without notice.

Users should verify actual device performance in their specific applications.

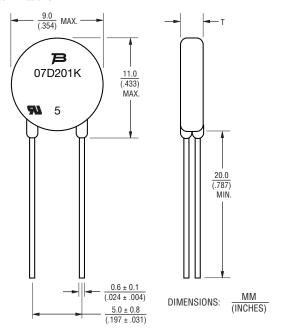
The products described herein and this document are subject to specific legal disclaimers as set forth on the last page of this document, and at www.bourns.com/docs/legal/disclaimer.pdf.

MOV-07DxxxK Series - Metal Oxide Varistor

BOURNS®

Product Dimensions

This is an RoHS compliant molded radial package with 100 % Sn plating on the terminations.



Bourns Part Number	Dim. T (Max.)
MOV-07D180K	3.4 (.134)
MOV-07D220K	3.5 (.138)
MOV-07D270K	3.8 (.150)
MOV-07D330K	3.4 (.134)
MOV-07D390K	3.6 (.142)
MOV-07D470K	3.8 (.150)
MOV-07D560K	3.9 (.154)
MOV-07D680K	4.0 (.157)
MOV-07D820K	3.4 (.134)
MOV-07D101K	3.6 (.142)
MOV-07D121K	3.8 (.150)
MOV-07D151K	4.0 (.157)
MOV-07D181K	3.2 (.126)
MOV-07D201K	3.4 (.134)
MOV-07D221K	3.5 (.138)

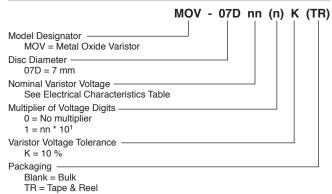
Bourns Part Number	Dim. T (Max.)
MOV-07D241K	3.6 (.142)
MOV-07D271K	3.8 (.150)
MOV-07D301K	4.0 (.157)
MOV-07D331K	4.2 (.165)
MOV-07D361K	4.4 (.173)
MOV-07D391K	4.6 (.181)
MOV-07D431K	4.8 (.189)
MOV-07D471K	<u>5.0</u> (.197)
MOV-07D511K	<u>5.1</u> (.201)
MOV-07D561K	<u>5.4</u> (.213)
MOV-07D621K	<u>5.8</u> (.228)
MOV-07D681K	6.0 (.236)
MOV-07D751K	<u>6.2</u> (.244)
MOV-07D781K	<u>6.4</u> (.252)
MOV-07D821K	6.8 (.268)

Typical Part Marking

Bourns Part Number	Bourns Part Marking		
MOV-07D180K	07D180K		
MOV-07D220K	07D220K		
MOV-07D270K	07D270K		
MOV-07D330K	07D330K		
MOV-07D390K	07D390K		
MOV-07D470K	07D470K		
MOV-07D560K	07D560K		
MOV-07D680K	07D680K		
MOV-07D820K	07D820K		
MOV-07D101K	07D101K		
MOV-07D121K	07D121K		
MOV-07D151K	07D151K		
MOV-07D181K	07D181K		
MOV-07D201K	07D201K		
MOV-07D221K	07D221K		
MOV-07D241K	07D241K		
MOV-07D271K	07D271K		
MOV-07D301K	07D301K		
MOV-07D331K	07D331K		
MOV-07D361K	07D361K		
MOV-07D391K	07D391K		
MOV-07D431K	07D431K		
MOV-07D471K	07D471K		
MOV-07D511K	07D511K		
MOV-07D561K	07D561K		
MOV-07D621K	07D621K		
MOV-07D681K	07D681K		
MOV-07D751K	07D751K		
MOV-07D781K	07D781K		
MOV-07D821K	07D821K		

NOTE: The "5" marking on MOV products is for traceability of production assembly for quality assurance compliance.

How to Order

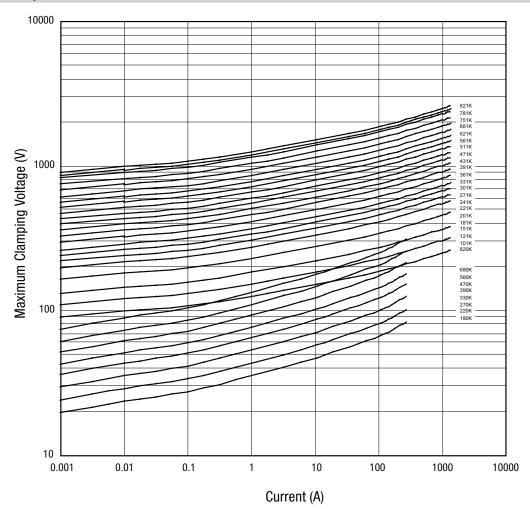


Examples: MOV-07D270K = 27 V, Bulk Pack MOV-07D331KTR = 330 V, Tape & Reel

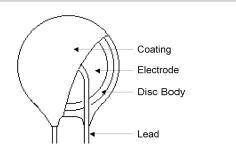
Specifications are subject to change without notice.
Users should verify actual device performance in their specific applications.
The products described herein and this document are subject to specific legal disclaimers as set forth on the last page of this document, and at www.bourns.com/docs/legal/disclaimer.pdf.

MOV-07DxxxK Series - Metal Oxide Varistor

Performance Graphs



Internal Construction



Environmental Specifications

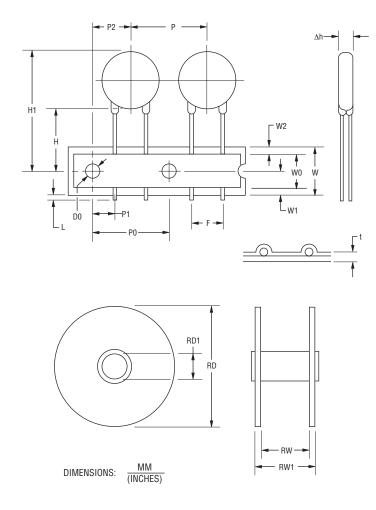
Moisture Sensitivity Level..... ESD Classification (HBM)......6

MOV-07DxxxK Series - Metal Oxide Varistor

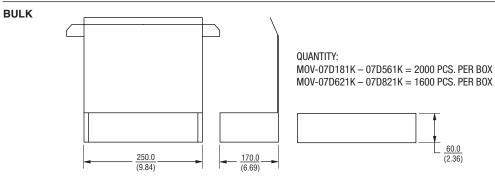
BOURNS®

Packaging Information

TAPE & REEL



Item	Symbol	7 mm Disc
item	Syllibol	355
Reel Outside Diameter	RD	(13.98)
Deal Inner Diameter	DD4	30
Reel Inner Diameter	RD1	(1.181)
Tana Midth	RW	47
Tape Width	HVV	(18.50)
Reel Width	RW1	53
		(20.87)
Pitch of Component	Р	$\frac{12.7 \pm 1.0}{(2.52 \pm 0.04)}$
· .		(0.50 ± 0.04)
Feed Hole Pitch	P0	$\frac{12.7 \pm 1.0}{(0.50 \pm 0.04)}$
		(0.50 ± 0.04) 3.85 ± 0.7
Feed Hole Center to Pitch	P1	$\frac{3.85 \pm 0.7}{(0.15 \pm 0.03)}$
Fand Hala Cantanta Cananana		6.35 ± 1.0
Feed Hole Center to Component Center	P2	$\frac{0.35 \pm 1.0}{(0.25 \pm 0.04)}$
		5.00 ± 0.8
Lead to Lead Distance	F	$\frac{3.00 \pm 0.8}{(0.20 \pm 0.03)}$
Component Alignment	Δh	$\frac{2.0}{(0.79)}$ max.
		18.0 ± 0.5
Tape Width	W	(0.71 ± 0.02)
Lists Dec. To a Marshi	14/0	12.0 ± 0.8
Hole Down Tape Width	WO	(0.47 ± 0.03)
Hala Banga	W1	9.0 ± 0.5
Hole Position	VV1	(0.35 ± 0.02)
Hole Down Tape Position	W2	3.0 may
· .	VVZ	$\frac{3.0}{(0.12)}$ max.
Height From Center to Component Base	l н	19.0 ± 1.0
Component Base	L ''	(0.75 ± 0.04)
Seating Plane Height	H0	16.0 ± 0.5
Coating Fland Floight	110	(0.63 ± 0.02)
Component Height	H1	$\frac{32.0}{(1.00)}$ max.
		(1.26) 1114.
Crimp Length	С	$\frac{2.60}{(0.10)}$ typ.
	1	(0.10)
Feed Hole Diameter	D0	$\frac{4.0 \pm 0.2}{(0.16 \pm 0.08)}$
	1	0.6 ± 0.3
Total Tape Thickness	t	$\frac{0.0 \pm 0.3}{(0.02 \pm 0.01)}$
		1.0
Length of Clippped Height	L	$\frac{1.0}{(0.04)}$ max.
Quantity per Reel		2000
(07D180K – 07D391K)	-	2000
Quantity per Reel		1500
(07D431K – 07D561K)	_	1500
Quantity per Reel	_	1000
(07D621K – 07D821K)	_	1000



REV. 08/17

Specifications are subject to change without notice.

Users should verify actual device performance in their specific applications.

Legal Disclaimer Notice



This legal disclaimer applies to purchasers and users of Bourns® products manufactured by or on behalf of Bourns, Inc. and its affiliates (collectively, "Bourns").

Unless otherwise expressly indicated in writing, Bourns® products and data sheets relating thereto are subject to change without notice. Users should check for and obtain the latest relevant information and verify that such information is current and complete before placing orders for Bourns® products.

The characteristics and parameters of a Bourns® product set forth in its data sheet are based on laboratory conditions, and statements regarding the suitability of products for certain types of applications are based on Bourns' knowledge of typical requirements in generic applications. The characteristics and parameters of a Bourns® product in a user application may vary from the data sheet characteristics and parameters due to (i) the combination of the Bourns® product with other components in the user's application, or (ii) the environment of the user application itself. The characteristics and parameters of a Bourns® product also can and do vary in different applications and actual performance may vary over time. Users should always verify the actual performance of the Bourns® product in their specific devices and applications, and make their own independent judgments regarding the amount of additional test margin to design into their device or application to compensate for differences between laboratory and real world conditions.

Unless Bourns has explicitly designated an individual Bourns® product as meeting the requirements of a particular industry standard (e.g., ISO/TS 16949) or a particular qualification (e.g., UL listed or recognized), Bourns is not responsible for any failure of an individual Bourns® product to meet the requirements of such industry standard or particular qualification. Users of Bourns® products are responsible for ensuring compliance with safety-related requirements and standards applicable to their devices or applications.

Bourns® products are not recommended, authorized or intended for use in nuclear, lifesaving, life-critical or life-sustaining applications, nor in any other applications where failure or malfunction may result in personal injury, death, or severe property or environmental damage. Unless expressly and specifically approved in writing by two authorized Bourns representatives on a case-by-case basis, use of any Bourns® products in such unauthorized applications might not be safe and thus is at the user's sole risk. Life-critical applications include devices identified by the U.S. Food and Drug Administration as Class III devices and generally equivalent classifications outside of the United States.

Bourns expressly identifies those Bourns® standard products that are suitable for use in automotive applications on such products' data sheets in the section entitled "Applications." Unless expressly and specifically approved in writing by two authorized Bourns representatives on a case-by-case basis, use of any other Bourns® standard products in an automotive application might not be safe and thus is not recommended, authorized or intended and is at the user's sole risk. If Bourns expressly identifies a sub-category of automotive application in the data sheet for its standard products (such as infotainment or lighting), such identification means that Bourns has reviewed its standard product and has determined that if such Bourns® standard product is considered for potential use in automotive applications, it should only be used in such sub-category of automotive applications. Any reference to Bourns® standard product in the data sheet as compliant with the AEC-Q standard or "automotive grade" does not by itself mean that Bourns has approved such product for use in an automotive application.

Bourns® standard products are not tested to comply with United States Federal Aviation Administration standards generally or any other generally equivalent governmental organization standard applicable to products designed or manufactured for use in aircraft or space applications. Bourns expressly identifies Bourns® standard products that are suitable for use in aircraft or space applications on such products' data sheets in the section entitled "Applications." Unless expressly and specifically approved in writing by two authorized Bourns representatives on a case-by-case basis, use of any other Bourns® standard product in an aircraft or space application might not be safe and thus is not recommended, authorized or intended and is at the user's sole risk.

The use and level of testing applicable to Bourns® custom products shall be negotiated on a case-by-case basis by Bourns and the user for which such Bourns® custom products are specially designed. Absent a written agreement between Bourns and the user regarding the use and level of such testing, the above provisions applicable to Bourns® standard products shall also apply to such Bourns® custom products.

Users shall not sell, transfer, export or re-export any Bourns® products or technology for use in activities which involve the design, development, production, use or stockpiling of nuclear, chemical or biological weapons or missiles, nor shall they use Bourns® products or technology in any facility which engages in activities relating to such devices. The foregoing restrictions apply to all uses and applications that violate national or international prohibitions, including embargos or international regulations. Further, Bourns® products and Bourns technology and technical data may not under any circumstance be exported or re-exported to countries subject to international sanctions or embargoes. Bourns® products may not, without prior authorization from Bourns and/or the U.S. Government, be resold, transferred, or re-exported to any party not eligible to receive U.S. commodities, software, and technical data.

To the maximum extent permitted by applicable law, Bourns disclaims (i) any and all liability for special, punitive, consequential, incidental or indirect damages or lost revenues or lost profits, and (ii) any and all implied warranties, including implied warranties of fitness for particular purpose, non-infringement and merchantability.

For your convenience, copies of this Legal Disclaimer Notice with German, Spanish, Japanese, Traditional Chinese and Simplified Chinese bilingual versions are available at:

Web Page: http://www.bourns.com/legal/disclaimers-terms-and-policies

PDF: http://www.bourns.com/docs/Legal/disclaimer.pdf